

Disabled users access to and use of communication devices and services

Research summary: All disabled people

Published 14 January 2019





Key points









- Disabled people are more likely to be older than non-disabled people. Nearly half (45%) of disabled people are aged 65 and over, compared to just 16% of non-disabled people. Reflecting their older age skew, disabled people are more likely than non-disabled people to be retired.
- Household ownership of computers, games consoles and smartphones is less likely for disabled people than non-disabled people. However, disabled people are more likely to have a landline phone and a simple mobile phone in their household. The same pattern is true for personal use of communications services and devices.
- Personal use of the internet is less likely for disabled people than non-disabled people. They are also less likely to use the internet in all locations we asked about (home, work, public places and through mobile devices) and less likely to the majority of the internet activities we asked about (e.g. communicate through email and social networking and accessing public services).
- Disabled people are most likely to say that their use of TVs is either limited or completely prevented due to their condition. Nearly two in ten (17%) said their use of TV was limited or prevented, while 14% said the same for computers (PC, laptop or tablet).
- Disabled people are more likely than non-disabled people to be the sole decision maker for choice of service provider for landline, internet and TV services. They were just as likely to be the sole decision maker for choice of mobile service provider.

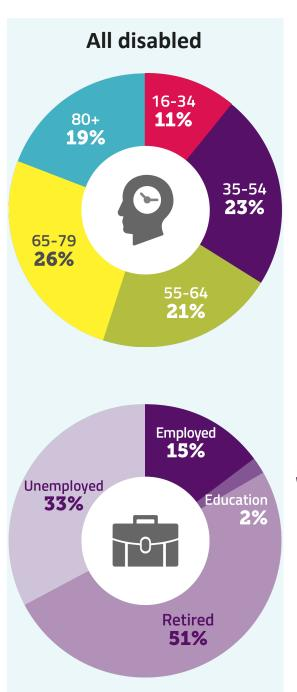
Sample profile



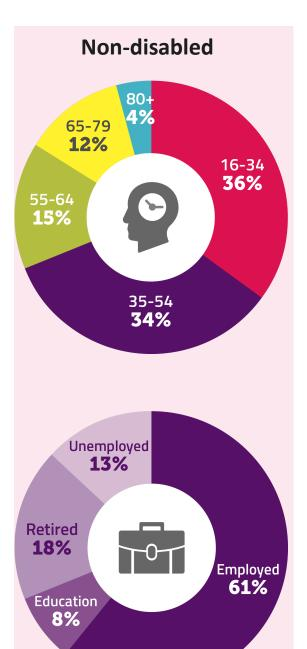




Of all the people that we interviewed that had a disability, 45% are aged 65 and over, compared to just 16% of non-disabled people. Reflecting their older age profile, all disabled people are more likely to be retired than non-disabled people. All disabled people are less likely than non-disabled people to be employed or in education and more likely to be unemployed or retired.



Age profile

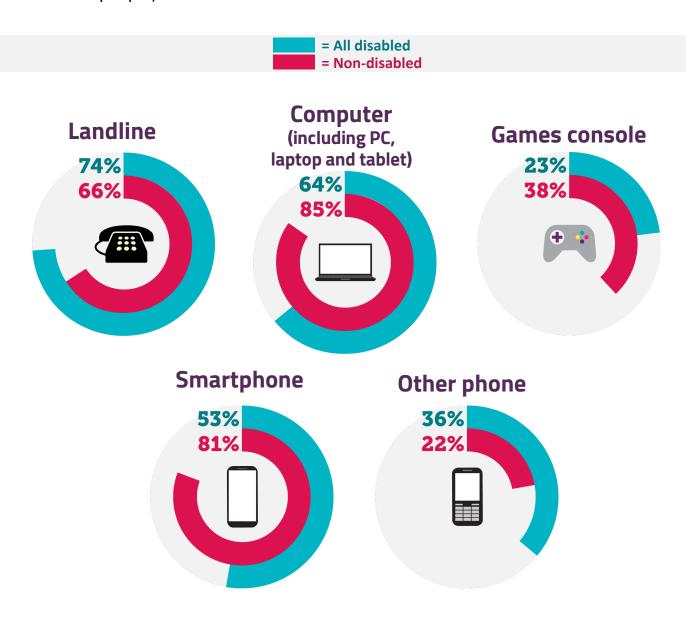


Working status

Household ownership of communications devices and services

Summary

Disabled people are more likely than non-disabled people to have a landline phone or a simple mobile phone in their household. However, the opposite is true for computers (including PCs, laptops and tablets), games consoles and smartphones. The biggest difference in household ownership levels between disabled people and non-disabled people is for the smartphone (81% of non-disabled people have a smartphone in their household compared to just 53% of disabled people).



Personal use of communication devices and services



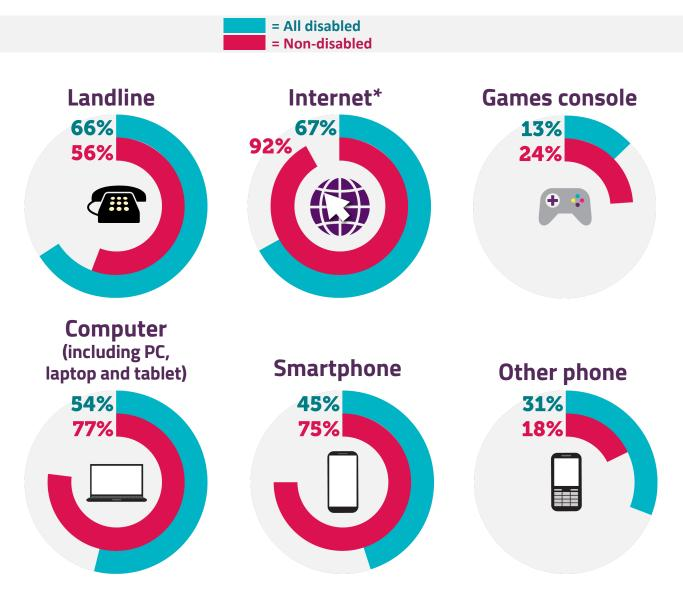






Summary

Reflecting household ownership of communications devices and services, disabled people are more likely than non-disabled people to personally use a landline phone and a simple mobile phone. Again, the opposite is true for games consoles, computers (including PCs, laptops and tablets) and smartphones. Non-disabled people are also more likely than disabled people to personally use the internet anywhere.



^{*}Personal use of internet can include any number of the following: internet use at home, at work, via a mobile phone/tablet using a mobile network (e.g. 3G or 4G), through a publicly accessible computer (e.g. internet café or library) or any other type of internet access.

Internet use

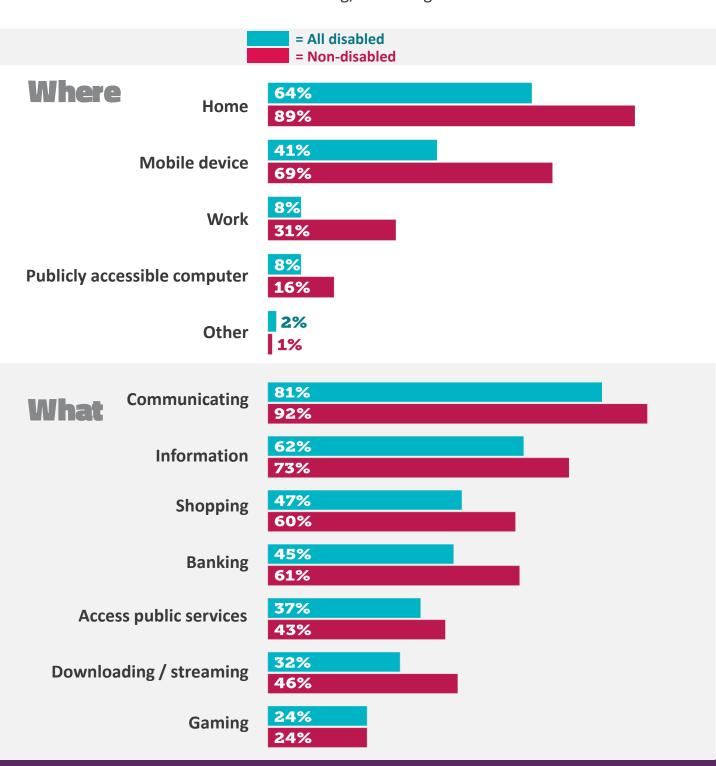








Disabled people are less likely than non-disabled people to access the internet in all the locations asked about. They were also less likely to do the majority of the internet activities asked about, including; communicating (e.g. through email and social networking), shopping, banking, accessing public services, using the internet for information and downloading/streaming content.



Prevention and limitation of use of $\mathscr{D} \stackrel{\bullet}{\Longrightarrow} \mathscr{D} \stackrel{\bullet}{\Longrightarrow} \mathscr{D}$ communications services and devices



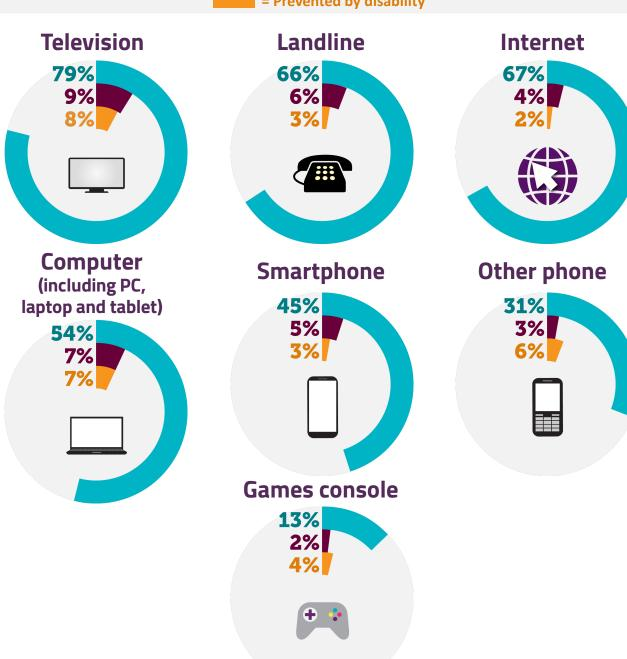




Summary

Disabled people are most likely to be prevented or limited from using a television (17%) or a computer (14%) because of their condition. Around one in ten disabled people said they were limited from using a landline phone or a simple mobile phone.





Decision-making

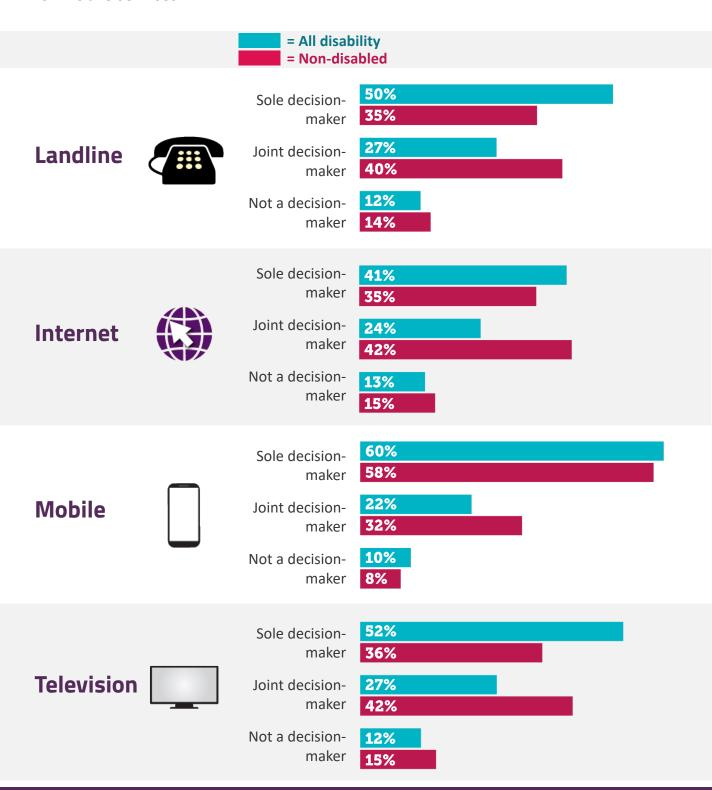






Summary

Disabled people are more likely than non-disabled people to be the sole decisionmaker for choice of provider for landline, internet and TV services but just as likely for mobile services.



Background to the research and methodology



Under the Communications Act 2003, Ofcom has a specific duty to have regard to the needs of people with disabilities. To meet these responsibilities, we publish research which provides a summary of disabled consumers' household access to, and personal use of, communications devices and services, making comparisons with non-disabled consumers and drawing out the differences between disabilities.

In 2018, we commissioned Kantar Media to conduct Ofcom's Disability Consumer Research via their face-to-face omnibus. The research included 21,321 interviews, carried out between May and July, among UK adults aged 16+. The sample is reflective of the UK profile by sex, age, socio-economic group, region, and employment status.

It is important to note that we made several changes to the 2018 Disability Consumer research compared to previous waves. This included changes to existing questions in order to ensure that the survey is relevant and future-proofed. We have also asked additional questions relating to whether respondents are the decision-makers for the choice of communications service providers used in their household. Furthermore, we have moved the research to Kantar's face-to-face omnibus. This gives Ofcom greater flexibility over the content and design of the survey and enables analysis at a UK level (previously this was limited to GB). However, it should be noted that this change in approach reduces the comparability to previous waves. As such, trend comparisons should not be made.