



## My Media Diary

This diary belongs to .....





#### Welcome back to another wave of our media project!

We're really excited to have you on board again and we can't wait to see what you show us!

We'll be asking you to a diary task for us again over 6 days – as well as uploading some photos and videos of how you use your phone onto connect.

We'll also be doing the social media tracking we have done previously.

#### Meet the team:







Johanna



Dom



Matilda



Ruby

If you have any questions or want to get in contact you can phone us on 020 7735 8040 and ask for Johanna or Rowan, or email us at johanna.wiedermann@revealingreality.co.uk

#### What do we want you to do?

We're asking you to do a few different things, so we've made checklist that you can tick off and help you keep track of what you've done.



### I.Write and take a photo of your **6-day diary**

Day 1
Day 2
Day 3
Day 4
Day 5
Day 6

2. Take at least **I5 photos** of your life and hobbies

Completed?

3. Complete 2 social media screen records

Completed?

4. Take us on a **video** house tour!

Completed?

Everything you do, we'll ask you to **upload to Connect.** The instructions for how to set up a connect account are on the next page.

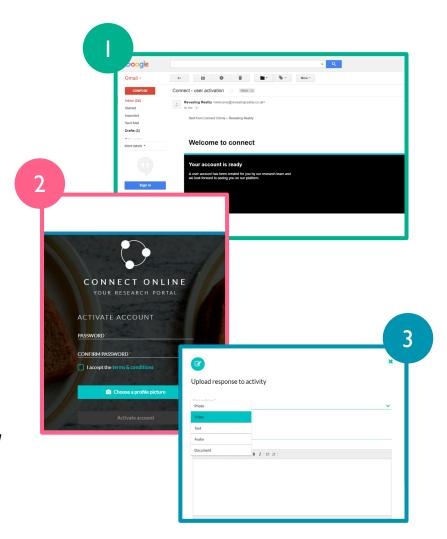
#### **Uploading onto Connect**

#### **Creating an account:**

- Go to your inbox and find the email from Revealing Reality asking you to set up a password
- 2. Click on the link, sign in and create a new password
- 3. Set a profile picture and then click **activate account**
- 4. You will then be taken to a sign-in screen. Enter your new password here to see the project!

#### **Uploading something onto Connect:**

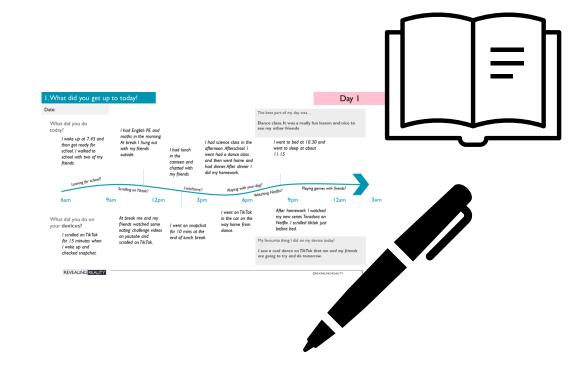
- Log in to your account and click on the project
- Select an upload format photo or video and add a title / description telling us what you're uploading
- 3. Click **Add Response**



# Task I: 6 Day Diary

## What did you do today?

Each day, we'd like you to fill out a daily activities form, telling us about what you did that day, including what you did on your devices





#### Here's an example of how you could fill it out!

#### Day

What did you do today?

Dance class. It was a really fun lesson and nice to see my other friends

I woke up at 7.45 and then got ready for school. I walked to school with two of my friends. maths in the morning.
At break I hung out
with my friends
outside.

I had English PE and

I had lunch in the canteen and chatted with my friends I had science class in the afternoon. Afterschool I went had a dance class and then went home and had dinner. After dinner I did my homework.

I went to bed at 10.30 and went to sleep at about 11.15

The best part of my day was...

Leaving for school?

Scrolling on

Lunchtime?

Playing with your dog?

Playing games with friends?

6am

Tiktok?

12pm

3<sub>pm</sub>

Watching Netflix?

9<sub>pm</sub>

12am

3am

What did you do on your **devices?** 

I scrolled on TikTok for 15 minutes when I woke up and checked snapchat. At break me and my friends watched some eating challenge videos on youtube and scrolled on TikTok.

I went on snapchat for 10 mins at the end of lunch break I went on TikTok in the car on the way home from dance.

After homework I watched my new series Toradora on Netflix. I scrolled tiktok just before bed.

My favourite thing I did on my device today!

I saw a cool dance on TikTok that me and my friends are going to try and do tomorrow.

#### Day I

Date:

What did you do today?





What did you do on your **devices?** 

Date:

What did you do today?

The best part of my day was...

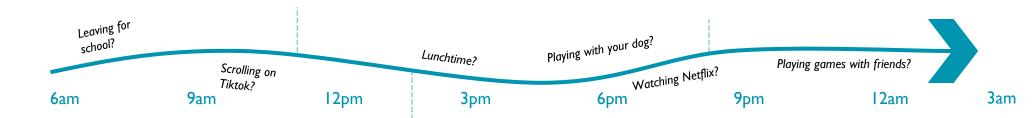


What did you do on your **devices?** 

Date:

What did you do today?

The best part of my day was...



What did you do on your **devices?** 

Date:

What did you do today?

The best part of my day was...



What did you do on your **devices?** 

Date:

What did you do today?

The best part of my day was...



What did you do on your **devices?** 

Date:

What did you do today?

The best part of my day was...



What did you do on your **devices?** 

# Task 2: Photos

#### Show us your life!

Show us more about your routine and hobbies by taking photos of the things you get up to. Please take at least **15 photos** of your life (or more if you want!) and write a short description for each of them.

























# Task 3: Social media screen record

#### 2x Social Media Screen Record

We want you to record two 10 to 15 minutes clips of you scrolling on two of your favourite social media platforms:

Tell us about what you're seeing!

Show us some of your favourite accounts

Make sure that its recording audio so you can tell us about what you like and dislike!

The next slides give instructions about how to set up screen record.

#### Please do not include screen record of:

- Anything you find upsetting, or that other people might find upsetting
- Any inappropriate material





## iPhone - Screen Record: How do I set things up?



- I.Go to Settings > Control Centre, then tap next to Screen Recording.
- 2. Swipe up from the bottom edge of any screen. On iPhone X or later or iPad with iOS 12 or later, or iPadOS, swipe down from the top-right corner of the screen.
- 3. Press deeply on and tap Microphone to turn it on.
- 4. Tap Start Recording, then wait for the three-second countdown.
- 5. Open Control Centre and tap Or tap the red status bar at the top of your screen and tap Stop.

  Go to the Photos app and select your screen recording.

#### **Android - Screen Record: How do I set things up?**

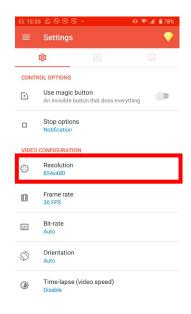
If you have screen record inbuilt into your phone, feel free to use this. If not, please follow these instructions:

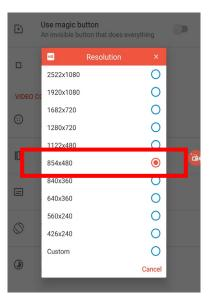
- I. Firstly, download the AZ Screen Record App via Play Store
- 2. Once you've done this, and then select the Settings option (This will look like a small gear icon):





3. Change the resolution to 854x480

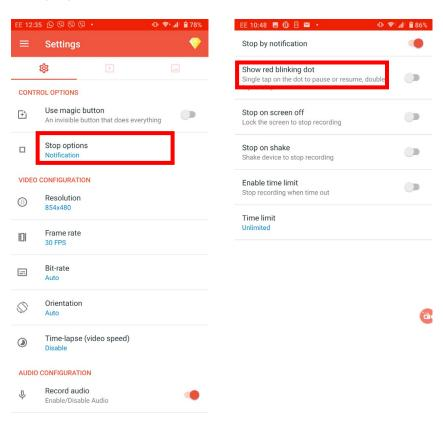




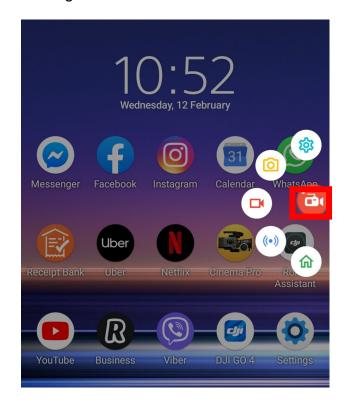


#### Android - How do I set things up?

4. Next make sure that the **Stop options** are set to **Stop by notification**:



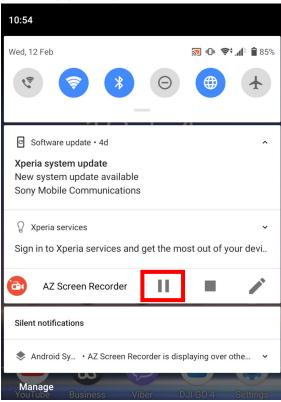
5. To start the recording, select the AZ icon on your home screen and press the recording button:



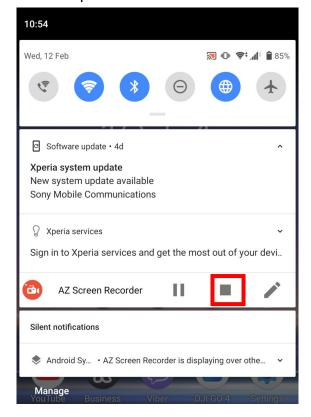


#### **Android**

6. To pause the recording, select the AZ icon on your home screen and press the pause button. This can then be unpaused by pressing the same



7. To stop the recording go to your notifications menu at the top of your phone screen and hit the stop button:



# Task 4: Video Tour

#### Give us a house tour!

We would like you to give us a video tour of your house. Take a video of you walking through the house and show us all the different rooms. Make sure to show us your favourite place to hang out in your house and show us what you do there.

#### Video check list

- Show us the different the rooms in the house
- Tell us what you do in each room
- Give us a big tour of your favourite room in the house. Show us your favourite devices there, tell us when you use them and what you do on them.

